

Our By-Name List Journey in Waterloo Region, Ontario

May 29, 2018 Ashley Coleman, Region of Waterloo

ALL ROADS LEAD TO HOME

Waterloo Region

- Cities of Cambridge, Kitchener, Waterloo and 4 townships
- 10th largest urban area in Canada and 4th largest in Ontario
- \$14M annual funding to prevent and end homelessness



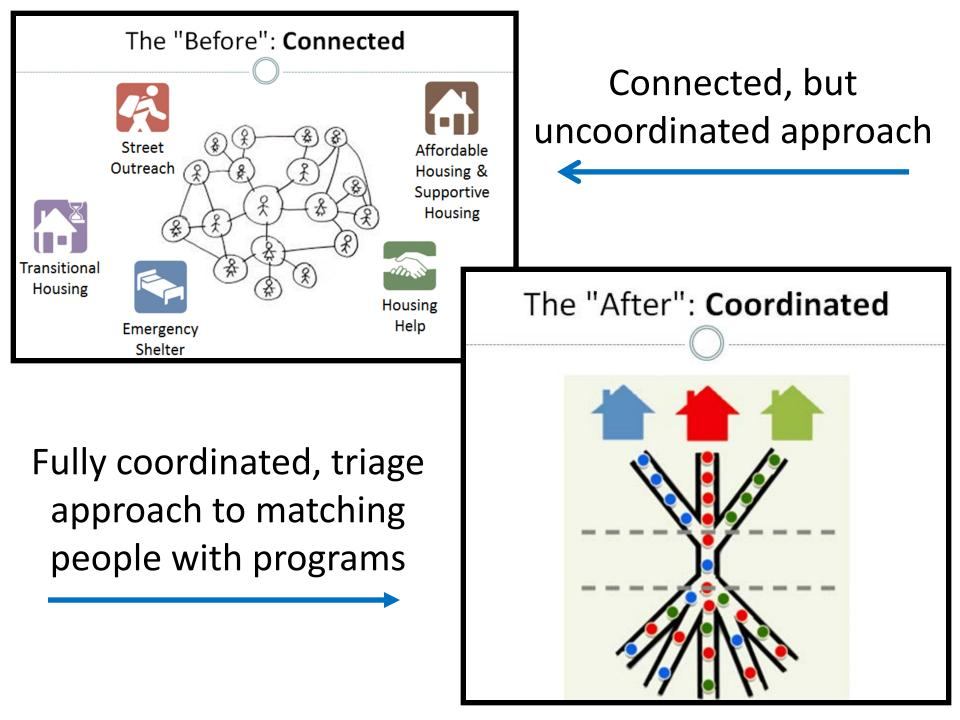
Population 583,500

What are we working towards?

Three goals:

- 1. Increase Housing Affordability
 - Preserve existing affordable housing options
 - Help create enough housing options that people can afford
 - Support poverty reduction, so people have more housing choice
- 2. Prevent Homelessness
 - Offer shelter diversion services
 - Help people stay housed
 - Help people to reduce vulnerability
- 3. End Chronic Homelessness
 - Help people find housing
 - Offer housing support





Building our By-Name List



Learning and Scope of BNL

Region of Waterloo

- Learning influenced by 20,000 Homes
 Campaign, Built for Zero, OrgCode Consulting
- Covers Waterloo Region in its entirety
- High acuity first, built from there
- Inflow Region-funded Housing Stability System agencies
- Outflow Housed, Inactive, Other
- Region commitment



Logistics and Technology

- By-Name List hosted in Excel see 20,000 Homes website for <u>template</u>
- VI-SPDAT/Full SPDAT is the common assessment tool utilized
- Evolving state of information management
- Began implementing HIFIS 4 in March to coincide with the PiT/Registry Week



Managing the BNL with Policies and Protocols

Region of Waterloo

- PATHS Framework
- Protocols to outline:
 - –Privacy, confidentiality, and consent
 - -Eligibility
 - Processes for being added and removed
 - -Matching and prioritization
 - -Housing Support Agreements



Coordinated Access in Action

- System Redesign and By-Resource List
- Implement PATHS Framework
- Change management
- Vacancy in Housing Support Program triggers matching and prioritization
- Set shorter and longer term goals for move-ins
- Case conferencing strategy



Continuous Improvement

Region of Waterloo

- Create a BNL Scorecard Worksheet that identifies where we are now and any planned enhancements beyond minimum quality threshold
- Focus on balanced data



• System partnerships



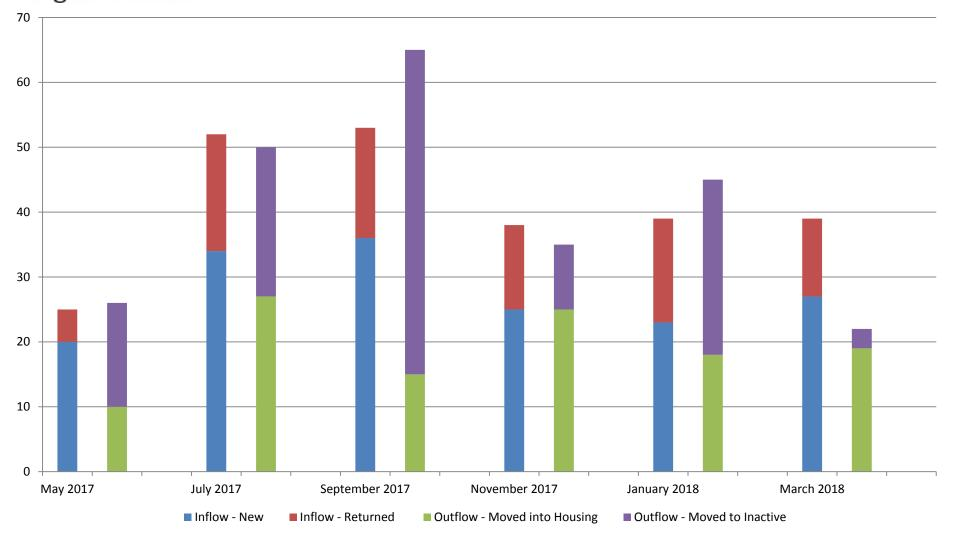
Using the BNL Data

- Monthly 20,000 Homes data reporting
- Develop and share data visuals and dashboards with Housing Stability System
- Monitor trends and take "deep dives" into the data
- Understand and target key points of inflow
- Monitor progress in housing move-ins and reducing chronic homelessness
- Funding applications



BNL Dynamics

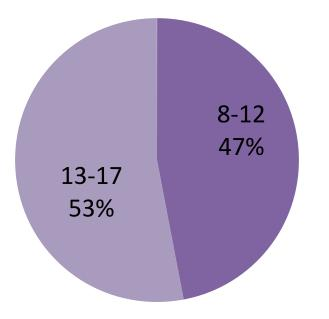
Region of Waterloo



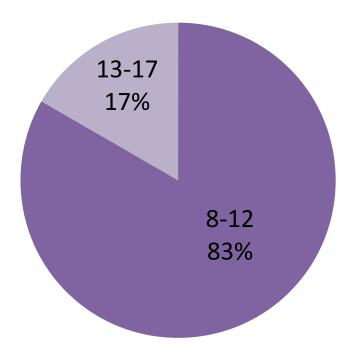


Monitoring Acuity

Low and Hi VI-SPDAT Scores - April 2017



Low and Hi VI-SPDAT Scores - April 2018





Contact Information

Ashley Coleman Region of Waterloo Housing Services 519-575-4400 ext. 1222 acoleman@regionofwaterloo.ca